

CLASSIC

Classic Control Panel Range

8 8

Key Features

- Designed to match Wandsworth Series 2 or Series 3 metal Panels with 15 finishes available
- · Other special finishes to order
- Up to 10 buttons per panel (single gang) or 20 buttons (double gang)
- Buttons have integral indication of active button
- Blue LED indication on each button
- All button functions are programmable includes 8 sequences
- Engraving options on buttons or plate
- Hidden RJ12 programming socket or IR receiver option in place of button 10
- Keyswitch option
- Configuration stored in Non Volatile EEPROM
- Firmware storage in reflashable FLASH memory over iCAN network
- · Configurable start up mode
- · CE compliant to all relevant standards
- Designed and manufactured to ISO9001:2015 standards



Overview

These control panels provide the interface between the user and the remote dimmer. Installed in standard single or double gang UK style electrical wallboxes and connected to the dimmer by LV cable, these versatile units can be installed in any chosen position to suit the layout.

Control Panels perform a number of tasks. Their buttons allow users to select lighting scenes, raise or lower levels, or select any other programmed system function. If the Program function is set, they allow lighting scenes to be programmed locally, and their RJ12 socket, when connected to a suitable iCANsoft™ computer, allows full remote access to the whole iLight network. It is possible to have more than one control panel in an area. When used in this way the indicators in the buttons will show which function is selected in the area irrespective of which control panel activated it.





Button Functions

Scene selection

Scene raise/lower

Channel raise/lower

Toggle on/off

Toggle raise/lower

True off

Open/close (for curtains or blinds)

Raise/lower (for motorized screens)

Task (start/stop a sequence)

Infra Red Receiver - When fitted takes place of bottom button

Mechanical Data

Control Cable Access: via standard 35mm deep

UK wallbox - not provided

Temperature: +2°C to +40°C

Humidity: +5 to 95% non condensing

Control Inputs: One set of terminals for the iLight

iCANnetTM network

Suitable for Belden 1502

Electrical Data

Supply: +12V (via iCANnetTM cable)

Terminal Sizes:

iLight network cable size: 5 x 1mm2

Memory:

FLASH memory to be able to upgrade firmware

EEPROM for program and sequence memory

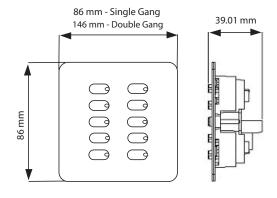
Double Gang Examples



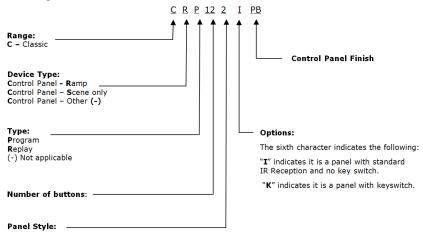




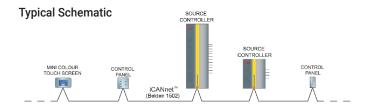
Dimensions



Ordering Codes



"2" Screw Fixing Type (Lozenge button with blue LEDs).
"3" Screwless Fixing Type ('Lozenge button with blue LEDs).



Contact Us

+44 (0)1923 495495

Cooper Lighting Solutions

20 Greenhill Crescent, Watford Business Park, Watford, Herts, WD18 8JA. UK

© 2020 Cooper Lighting Solutions All Rights Reserved

CLASSIC Rev11 0520

enquiries@iLight.co.uk

www.iLight.co.uk

Changes to the products, to the information contained in this document, and to prices are reserved; so are errors and omissions.

iLight is a registered trademark.

All other trademarks are property of their respective owners.



